─ Federal Ministry
Republic of Austria
Climate Action, Environment,
Energy, Mobility,
Innovation and Technology

Electromobility in Austria

Facts & Figures November 2020

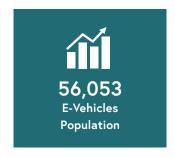


Highlights in November 2020

In November, 3,086 electric vehicles were newly registered in Austria and the stock has risen to 56,053. Compared to other federal states, Styria has a BEV share of 14.14% in new registrations. The VW ID.3 is the most popular BEV model with 523 new registrations in November 2020. In the comparison of brands Tesla leads with around 20% market share. The monthly Facts & Figures-sheet offers a compact overview of current developments in the electromobility. As a federal agency, AustriaTech assumes the role of an expert organisation and prepares the data factually and neutrally.



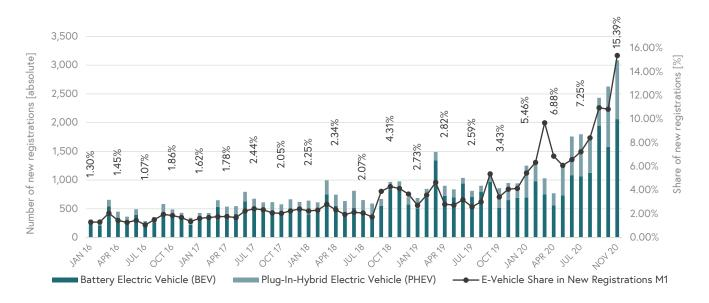






Electromobility in Austria, November 2020

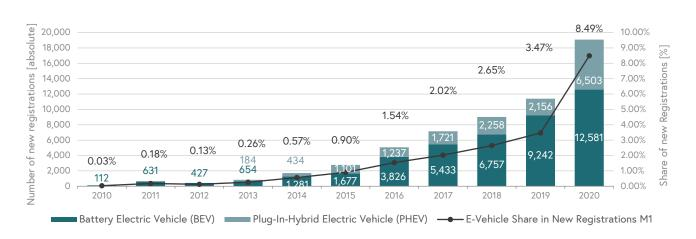
New registrations of e-vehicles of category M1 per month (for Austria)



In the comparative period since January 2016, there has been a steady upward trend in the newly registered e-vehicles. In November 2020, 2,061 BEV (+31% on the previous month), 1,024 PHEV (-2% on the previous month) and one FCEV (-80% on the previous month) were newly registered. The share of new registrations of e-vehicles in November 2020 was 15.39%.

Source: Statistics Austria; Data status: End of each month respectively 30.11.2020; Hydrogen vehicles are not included in this illustration for illustrative purpose; Illustration: AustriaTech

New registrations of e-vehicles of category M1 by year (for Austria)

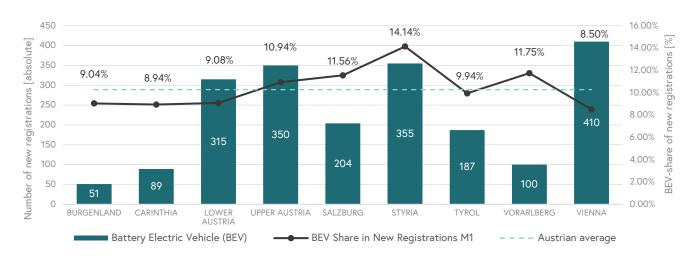


From January to November 2020, 12,581 BEV, 6,503 PHEV and 13 FCEV were newly registered. Compared to November 2019, new registrations of BEV increased by 216%, PHEV new registrations increased by 245% and FCEV new registrations have remained the save. The e-vehicle share of category M1 registrations in November 2020 is 8.49%.

Source: Statistics Austria; Data status: 31.12. of the corresponding year respectively 30.11.2020; Hydrogen vehicles are not included in this illustration for illustrative purpose; Illustration: AustriaTech

Electromobility in Austria, November 2020

New registrations of BEV cars of category M1 by Austrian federal state (November 2020)



Compared with other Austrian federal states, Styria has the highest percentage of BEV in newly registered passenger cars at 14.14%, followed by Vorarlberg (11.75%) and Salzburg (11.56%). Austria has a BEV share of 10.28%. In the absolute number of newly registered BEV, Vienna is ahead with 410, followed by Styria (355) and then Upper Austria (350).

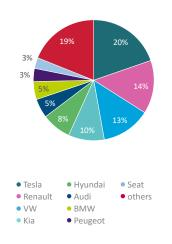
Source: Statistics Austria; Data status: 30.11.2020; Illustration: AustriaTech

New registrations of BEV cars of category M1 by model (November 2020)

2,400 2,205 Number of new registrations [absolute] 1,782 2,000 1,600 975 741 645 607 1,200 372 366 326 311 297 293 252 247 229 224 198 198 164 155 154 145 139 135 800 400 AND ETRON White Olk DE THADLANT SO SKODA CITICO WERCHOE ELOC Jussan Ear Partificity Pack ME:UP! KIA SOUL THUMPAIDAID M OREL ORE BKY SEAT PENGEOT PORSCHETAT REWAULT PENCEOT ■New Registrations January-November 2020 New Registrations in November 2020

In the period from January to November 2020 the most popular model was the Tesla Model 3 with 2,205 units, followed by the Renault Zoe with 1,782 units and the Kia E-Niro with 1,013 units. The most popular model in November was the VW ID.3 with 523 units, followed by the Tesla Model 3 with 191 units and the Renault Zoe with 129 units. In the market share of new registrations from January to November 2020, Tesla takes first place with around 20%, followed by Renault with around 14% and then VW with around 13%.

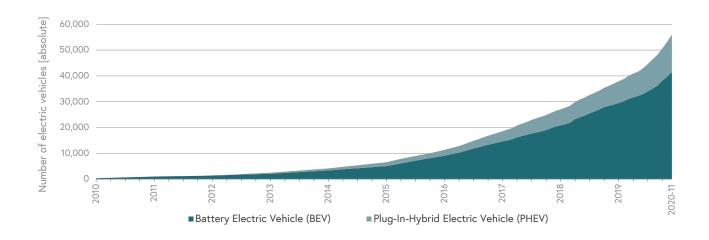
BEV market share 2020 (M1)



Source: Statistics Austria; Data status: 30.11.2020; only the top 25 are shown in the illustration on the left for illustrative purpose; Illustration: AustriaTech

Electromobility in Austria, November 2020

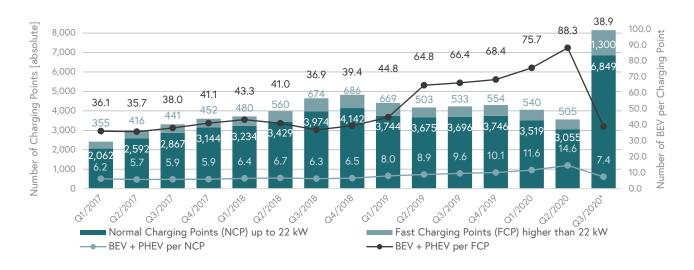
Population of e-vehicles of category M1 over time (for Austria)



While the number of battery electric vehicles rose moderately between 2010 and 2012 (approximately 1,400 in 2012), the number of electric vehicles has risen sharply since then, including in November 2020. As of the end of November 2020, 56,053 electric vehicles were on the roads of Austria, corresponding to a share of the total population of 1.10%.

Source: Statistics Austria; Data status: 31.12. of the corresponding year respectively 30.11.2020; Hydrogen vehicles are not included in this illustration for illustrative purpose; Illustration: AustriaTech

Publicly accessible charging points in Austria



The figure shows publicly available normal and fast charging points according to Directive 2014/94/EU. In total there are 6,849 normal charging points and 1,300 fast charging points until the end of the third quarter of 2020. At this moment there are about seven electric cars (BEV and PHEV) on one NCP and about 39 on a FCP.

Source: e-tankstellen-finder.com; Data status: at the end of each quarter of the respective year; Illustration: AustriaTech

*Due to database adjustments, the number of charging points decreased since Q1/2019 and Q2/2020. This reduction was only in the underlying database, effectively the charging points did not decrease. Most of these adjustments have now been corrected, resulting in the appearance of a sharp increase in charging points.

Electromobility in Austria, November 2020

Vehicle population by vehicle type, fuel type and energy source

Vehicle types, fuel types or energy source	2011	2012	2013	2014	2015	2016	2017	2018	2019	2020 Nov
Passenger Vehicle Class M1	4,513,421	4,584,202	4,641,308	4,694,921	4,748,048	4,821,557	4,898,578	4,978,852	5,039,548	5,084,698
Petrol incl. Flex-Fuel	1,997,066	2,001,295	2,003,699	2,011,104	2,019,139	2,038,019	2,080,434	2,139,239	2,179,235	2,195,317
Diesel	2,506,511	2,570,124	2,621,133	2,663,063	2,702,922	2,749,046	2,770,470	2,776,332	2,772,854	2,762,403
Battery Electric Vehicle (BEV)	989	1,389	2,070	3,386	5,032	9,073	14,618	20,831	29,523	41,464
Compressed natural gas CNG (monovalent/bivalent)	2,670	3,109	3,651	4,262	4,775	5,031	5,206	5,542	5,746	5,729
Plug-In Hybrid Electric Vehicle (PHEV)	n/a.	n/a.	408	776	1,512	2,287	3,948	5,710	8,042	14,545
Fuel Cell Electric Vehicle (FCEV)	n/a.	n/a.	n/a.	3	6	13	19	24	41	44
Electric Vehicle Population M1 (BEV, PHEV, FCEV)	989	1,389	2,478	4,165	6,550	11,373	18,585	26,565	37,606	56,053
Electro Vehicle – Change on Previous Year	180.2%	40.4%	78.4%	68.1%	57.3%	73.6%	63.4%	42.9%	38.9%	51.2%
Electric Vehicle Share in Population M1	0.02%	0.03%	0.05%	0.09%	0.14%	0.24%	0.38%	0.53%	0.75%	1.10%
Further Electric Vehicles of the Classes L, M, N	4,024	5,120	5,594	6,067	6,532	7,524	8,912	10,920	13,311	16,560
Motorbikes/Tricycles/Quadricycles (Class L)	3,772	4,565	4,835	5,116	5,324	5,907	7,057	8,614	10,533	13,132
Busses Class M2 and M3	116	126	139	131	138	149	143	154	161	175
Duty Vehicle Class N1 (< 3.5 ton)	135	428	619	819	1,069	1,467	1,711	2,141	2,605	3,241
Duty Vehicle Class N2, N3 (> 3.5 ton)	1	1	1	1	1	1	1	11	12	12

Source: Statistics Austria; Data status: 31.12. of the corresponding year respectively 30.11.2020; the PHEV population were calculated on the basis of the old PHEV population and the new registrations of PHEV of the respective month; Illustration: AustriaTech

New registrations by vehicle type, fuel type and energy source

Vehicle types, fuel types or energy source	2011	2012	2013	2014	2015	2016	2017	2018	2019	2020 Nov
Passenger Vehicle Class M1	356,145	336,010	319,035	303,318	308,555	329,604	353,320	341,068	329,389	224,968
Petrol incl. Flex-Fuel	159,027	143,325	134,276	126,503	122,832	131,756	163,701	184,150	176,706	99,408
Diesel	194,721	189,622	180,901	172,381	179,822	188,820	175,458	140,111	126,311	83,304
Battery Electric Vehicle (BEV)	631	427	654	1,281	1,677	3,826	5,433	6,757	9,242	12,581
Compressed natural gas CNG (monovalent/bivalent)	444	460	628	788	703	484	435	641	578	382
Plug-In Hybrid Electric Vehicle (PHEV)	0	0	184	434	1,101	1,237	1,721	1,888	2,097	6,503
Fuel Cell Electric Vehicle (FCEV)	0	0	0	3	9	5	0	7	19	13
New e-Vehicle Registrations M1 (BEV, PHEV, FCEV)	631	427	838	1,718	2,787	5,068	7,154	8,652	11,358	19,097
Electro Vehicle Share of New Registrations M1	0.18%	0.13%	0.26%	0.57%	0.90%	1.54%	2.02%	2.54%	3.45%	8.49%
Further Electric Vehicles of the Classes L, M, N	979	1,400	791	876	930	1,949	1,910	2,724	3,141	3,249
Motorbikes/Tricycles/Quadricycles (Class L)	923	1,094	585	672	651	1,478	1,667	2,251	2,617	2,599
Busses Class M2 and M3	5	14	15	1	12	22	6	17	22	14
Duty Vehicle Class N1 (< 3.5 ton)	51	292	191	203	267	449	237	446	500	636
Duty Vehicle Class N2, N3 (> 3.5 ton)	0	0	0	0	0	0	0	10	2	0

Source: Statistics Austria; Data status: 31.12. of the corresponding year respectively 30.11.2020; The values of the current year are cumulated (Jan - Nov).; Illustration: AustriaTech

austriatech

Electromobility in Austria, November 2020

Glossary

E-Vehicles	BEV + PHEV + FCEV
BEV	Battery Electric Vehicle
PHEV	Plug-In-Hybrid Electric Vehicle
FCFV	Fuel Cell Flectric Vehicle

About AustriaTech

AustriaTech is a 100% subsidiary of the Federal Ministry of Climate Action, Environment, Energy, Mobility, Innovation and Technology (BMK). It acts as an integrator in the field of mobility and supports the transformation processes towards an ecological, efficient and modern transport system. The activities range from new services and digital infrastructure to automated mobility. Electromobility activities include a continually monitoring and annual electromobility highlights, as well as participation in various working groups and supporting actions in ongoing activities such as subsidies, research programs and guidelines.

All Facts & Figures can be found at:

bmk.gv.at/e-faktencheck

Media owner and publisher:

Federal Ministry of Climate Action, Environment, Energy, Mobility, Innovation and Technology Radetzkystraße 2, A-1030 Vienna, Tel +43 (0) 1 711 62 65 0 Created and designed by AustriaTech, November 2020 If you have any questions, contact: e-mobility@austriatech.at

Federal Ministry
Republic of Austria
Climate Action, Environment,
Energy, Mobility,
Innovation and Technology

austriatech